LED - Surface Type G - Architectural Lighting



| Project: | Catalogue #: | Туре: |
|----------|--------------|-------|
| Notes:   |              |       |
|          |              |       |

### **Product Description**

Premium-grade, surface-mounted, ceiling luminaire featuring three illuminated lenses. For use with indoor applications where aesthetics, quality and standard 0-10v dimming is required. Features hinged and latched door frame with integral lenses and optics.

# **Applications**

Office Areas, Retail Stores, Schools, Corridors, Hospitals

#### **Features**

- Enhanced, uniform lighting delivers a balanced amount of light to walls, cubicles, work surfaces and people
- Room side access for driver compartment
- Clean appearance no exposed fasteners
- Shallow design
- Mitred corners
- Extruded acrylic diffuser
- 80+ CRI
- Standard low voltage dimming (0-10V, 1%)
- Available in 1x4, 2x2 and 2x4 configurations

#### **Featured Options**

- Emergency Lighting Battery Pack
- Step Dimming
- Optional Lenses, see product selection

#### **Optical System**

Standard "wing" lenses are made with UV-stabilized, impact-resistant frosted virgin white acrylic. Side wing lenses and center optics are all retained in a hinged and latched door frame. Indirect reflectors are precision formed and contoured to provide soft, low glare indirect illumination while maintaining high efficiency and a wide uniform lighting distribution. \*Optional round or rectangular slotted shield available.

# Mounting

Holes provided for chain-mounting support to building structure. Offset mounting pads, which keep luminaire level and slightly off of mounting surface, are formed within the housing. Optional aircraft cable assemblies and canopy sets are available.

# Construction

CNC brake-formed, code gauge steel housing and ends. Precision-formed steel reflector. Diffuser is held within a hinged door frame. The heavy-gauge door frame hinges downward on either side, and is held in the closed position by two positive cam latches.

## Finish

White polyester powder painted surfaces standard. Consult rep for other finishes.

# **Electrical**

Long life LEDs coupled with high efficiency drivers provide quality illumination. Rated to deliver L80 > 50,000 hours.

# Warranty

5 year limited warranty. For complete warranty, click here:



# Approvals

- Approved to CSA/UL standards.
- Suitable for damp locations.
- DesignLights Consortium® Qualified.

All configurations may not be DLC qualified. Check www.designlights.org/QPL for qualified configurations.

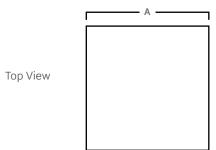


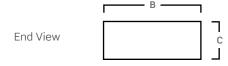






#### **Dimensions**





| Size | Α       | В       | С       |
|------|---------|---------|---------|
| 1x4  | 47 3/4" | 11 3/4" | 41/8"   |
| 2x2  | 23 3/4" | 23 3/4" | 3 3/16" |
| 2x4  | 47 3/4" | 23 3/4" | 3 3/16" |

Consult installation guide for exact dimensions.

# **LSTG**

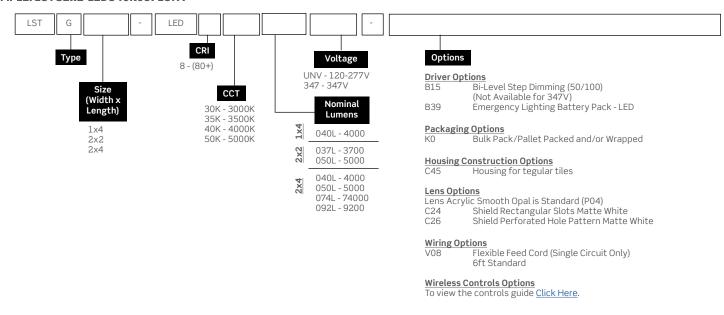
LED - Surface Type G - Architectural Lighting



| Project: | Catalogue #: | Туре: |
|----------|--------------|-------|
| Notes:   |              |       |
|          |              |       |

#### **Order Key**

#### **EXAMPLE: LSTG2x2-LED840K037LUNV**



Other options may be available, consult factory. Specifications and data subject to change without notice.

#### **Performance Data**

| LED Performance Data |                   |                     |       |                    |
|----------------------|-------------------|---------------------|-------|--------------------|
| Size                 | Nominal<br>Lumens | Delivered<br>Lumens | Watts | Lumens<br>Per Watt |
| 1x4                  | 4000              | 4075                | 30.4  | 134.1              |
| 2x2                  | 3700              | 3723                | 29.4  | 126.6              |
| ZXZ                  | 5000              | 5002                | 41.4  | 120.8              |
|                      | 4000              | 4063                | 29.4  | 138.4              |
| 2x4                  | 5000              | 5046                | 37.1  | 136                |
| 2X4                  | 7400              | 7451                | 57.2  | 130.3              |
|                      | 9200              | 9265                | 73.5  | 126.1              |

Values based on 840K with standard lens at 25C  $\,$ 

# **Mounted Accessories (Ordered Separately)**

| KIT00001 | Chain Set (2) 4ft w/ S-hooks.M10                       |
|----------|--|
| KIT00004 | Aircraft "Y" Cable (10Ft) with Adjustable Grip (2).M36 |
| KIT00018 | S-Hooks Only (set of 4) for C/S Chain.M45              |
| KIT00022 | Chain Set (2) 3ft w/ S-hooks.M10                       |
| KIT00040 | Chain Set (2) 6ft w/ S-hooks.M10                       |
| KIT00042 | Chain Set (2) 12ft w/ S-hooks.M10                      |